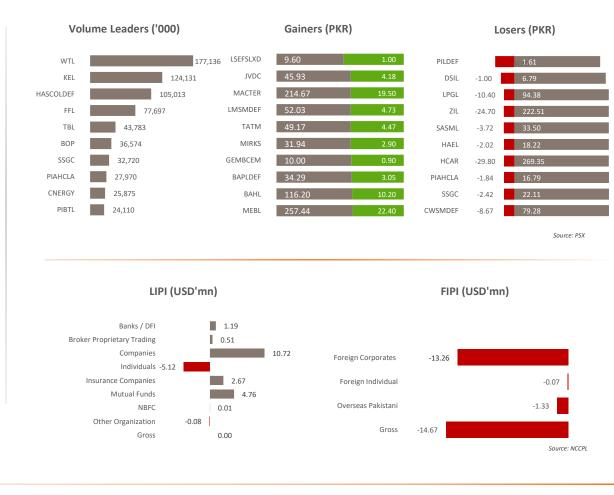
MARKET WRAP

KSE-100 Index		KSE-All Index		KSE-30 Index		KMI-30 Index		KMI-All Index	
515 mn	▲ 0.48%	1,248 mn	▼ -0.06%	163 mn	▲ 0.95%	123 mn	▼ -0.01%	585 mn	▼ -0.32%
97,798.23	469.84	62,096.36	-36.27	30,480.71	288.27	146,192.4	-17.23	42,577.44	-135.06

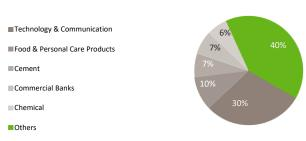
Market Summary

The stock market on Friday opened on a bullish note by hitting a high of 99,623. However, most of the earlier gains were eroded in the second half and session was concluded in the green zone amid massive profit taking by the investors. The Benchmark KSE-100 index made an intra-day high and low at 99,623.03 (2,294.64 points) and 97,471.11 (142.72 points) respectively while closed at 97,798.23 by gaining 469.84 points. PKR in today's interbank appreciated by Rs 0.1999 against USD and closed at Rs277.7591. The value of shares traded during the day was Rs45.462 billion. Market capitalization stood at around Rs12.516 trillion. Overall, trading volumes for the day increased to 1,248 million shares compared with Thursday's tally of 969.09 million. WTL was the volume leader with 177.1 million shares, gaining Rs0.01 to close at Rs1.39. It was followed by KEL with 124.1 million shares, losing Rs0.08 to close at Rs1.23.





Source: PSX





PORTFOLIO INVESTMENTS (SECTOR WISE)



(USD' mn)

		Cement	Banks	Fertilizer	Food	E&P	ОМС	Power	Tech	Textile	Others	Gross
	Banks / DFI	0.23	-0.02	0.08	0.12	0.55	0.63	-0.27	0.04	-0.03	-0.14	1.19
	Broker Proprietary Trading	0.09	0.28	-0.05	-0.07	-0.24	-0.37	0.41	0.56	-0.01	-0.10	0.51
	Companies	1.13	8.62	0.46	-0.04	0.13	0.01	-0.05	0.17	-0.01	0.30	10.72
LIPI	Individuals	-0.14	-1.54	-0.59	-0.26	-0.97	-0.86	-0.13	-0.44	-0.25	0.06	-5.12
Portfolio	Insurance Companies	-0.05	1.18	0.34	0.00	0.33	0.04	-0.06	0.04	0.53	0.30	2.67
	Mutual Funds	-0.83	3.60	1.52	-0.01	0.31	0.92	0.31	-0.25	-0.13	-0.67	4.76
	NBFC	0.00	-0.00	-	-0.00	-0.01	-0.01	0.00	0.00	0.00	0.01	0.01
	Other Organization	-0.01	-0.34	0.06	0.15	-0.06	0.02	0.10	-0.04	-0.00	0.04	-0.08
	LIPI Total	0.44	11.79	1.83	-0.12	0.04	0.38	0.32	0.09	0.10	-0.20	14.67

(USD' mn)

		Cement	Banks	Fertilizer	Food	E&P	ОМС	Power	Tech	Textile	Others	Gross
	Foreign Corporates	0.40	-12.18	-1.60	-0.02	0.20	-0.06	0.00	-	-	-0.02	-13.26
FIPI Portfolio	Foreign Individual	-	-	0.00	-0.00	-	0.00	-	-0.00	-	-0.07	-0.07
	Overseas Pakistani	-0.84	0.39	-0.23	0.14	-0.24	-0.32	-0.32	-0.08	-0.10	0.29	-1.33
	Total	-0.44	-11.79	-1.83	0.12	-0.04	-0.38	-0.32	-0.09	-0.10	0.20	-14.67

Source: NCCPL

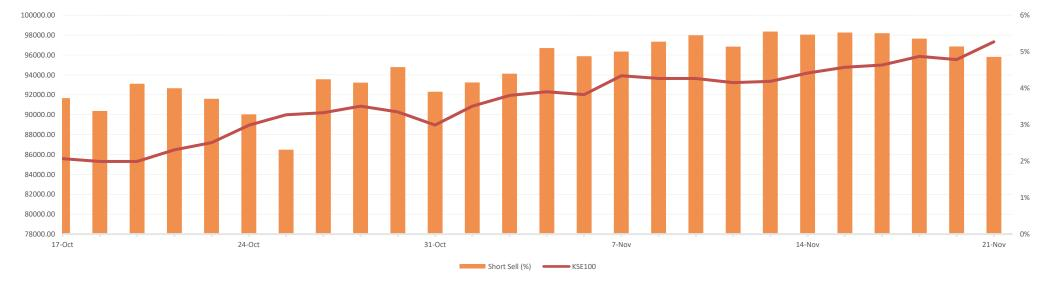
INSIDER TRANSACTIONS



Sr. No.	Transaction Date	Symbol	Insider Name	Designation	Buy	Sell	Avg. Rate	Net Shares	Net Value
1	21/Nov/24	PCAL	Natasha Jan Mohammad	Executive	-	814	141.00	-814	-114,774
2	21/Nov/24	OML	Siraj Sadiq Monnoo	Executive Director	5,521	-	23.97	5,521	132,338
3	21/Nov/24	TRSM	Faisal Abdul Sattar Pakhali	Substantial Shareholder	-	1,125,000	4.00	-1,125,000	-4,500,000
4	21/Nov/24	SGPL	Sohail Ahmed	Executive Director	-	1,500	9.16	-1,500	-13,726

FUTURES OPEN INTEREST





KSE-100 VS % Short Sell Of Total Open Interest

Thursday, November 21, 2024

Top 10 Short Sold Scrips	Short Sell Volume ('000)	% Of Open Interest	% Of Free Float	Last Day Short Sell Vol. ('000)	Change (%)
FFBL-NOV	750	70.35%	0.17%	486	54.4% 🔺
ATRL-NOVB	706	56.85%	1.66%	761	7.2% 🔻
SEARL-NOV	2,009	33.24%	0.79%	2,287	-
FFC-NOV	201	33.20%	0.03%	145	38.4% 🔺
SSGC-NOV	4,420	23.28%	1.43%	7,037	37.2% 🔻
EPCL-NOV	217	21.37%	0.10%	82	163.6% 🔺
PIAHCLA-NOV	4,797	21.36%	2.54%	4,587	4.6% 🔺
DGKC-NOV	1,031	19.49%	0.47%	1,112	7.2% 🔻
SAZEW-NOVC	259	17.20%	1.22%	260	0.4% 🔻
HUMNL-NOV	930	17.18%	0.16%	941	1.2% 🔻

DISCLAIMER

This report has been prepared by Abbasi & Company (Private) Limited and is provided for information purposes only. Under no circumstances, this is to be used or considered as an offer to sell or solicitation of any offer to buy. While reasonable care has been taken to ensure that the information contained therein is not untrue or misleading at the time of publication, we make no representation as to its accuracy or completeness and it should not be relied upon as such. From time to time, Abbasi & Company (Private) Limited and or any of its officers or directors may, as permitted by applicable laws, have a position, or otherwise be interested in any transaction, in any securities directly or indirectly subject of this report. This report is provided only for the information of professional advisers who are expected to make their own investment decisions without undue reliance on this report. Investments object to market risk and Abbasi & Company (Private) Limited ace or rely upon their own judgment and accume n before making any investment. The views expressed in this report are those of Abbasi & Company (Private) Limited Research Department and do not necessarily reflect those of the company or its directors. Abbasi & Company (Private) Limited or any officers, directors, associates or close relatives do not have a financial interest in the securities of the subject company. Private) Limited or any officers, directors, associates or close relatives are not currently serving or have served in the past three years as a director or officer of the subject company. Abbasi & Company (Private) Limited or any officers, directors, associates or close relatives are not currently serving or have served in the past three years as a director or officer of the subject company. Abbasi & Company (Private) Limited or any officers, directors, associates or close relatives are not currently serving or have served in the past three years as a director or officer of the subject company. Abbasi & Company (Private) Limited or any offi

VALIDITY OF THE PUBLICATION OR REPORT

The information may be subject to change without notice, its accuracy is not guaranteed, it may be incomplete or condensed and it may not contain all material information concerning the company, jurisdiction or financial instruments referred to in this report. The valuations, opinions, estimates, forecasts, ratings or risk assessments herein constitutes a judgment as of the date of this report and were based upon several estimates and assumptions and are inherently subject to significant uncertainties and contingencies. It can be expected that one or more of the estimates on which the valuations, opinions, estimates, forecasts, ratings or risk assessments were based will not materialize or will vary significantly from actual results. Therefore, the inclusion of the valuations, opinions, estimates, forecasts, ratings or risk assessments described herein is not to be relied upon as a representation and/or warranty by Abbasi & Company (Private) Limited and/or its other associated and affiliated companies, that:

- I. Such valuations, opinions, estimates, forecasts, ratings or risk assessments or their underlying assumptions will be achieved, and
- II. There is any assurance that future results or events will be consistent with any such valuations, opinions, estimates, forecasts, ratings or risk assessments stated therein

DEFINITION OF TERMS

TP	Target Price	DDM	Dividend Discount Model	FCF	Free Cash Flows
FCFE	Free Cash Flows to Equity	FCFF	Free Cash Flows to Firm	DCF	Discounted Cash Flows
PE	Price to Earnings Ratio	РВ	Price to Book Ratio	BVPS	Book Value Per Share
EPS	Earnings Per Share	DPS	Dividend Per Share	ROE	Return of Equity
ROA	Return on Assets	SOTP	Sum of the Parts	JPB	Justified Price to Book

Ratings are updated to account for any development impacting the economy/sector/company, changes in analysts' assumptions or a combination of these factors.

VALUATION METHODOLOGY

To arrive at our Target Price, Abbasi & Company (Private) Limited uses different valuation methods which include:

- I. Discounted Cash Flow Model
- II. Dividend Discount Model
- III. Relative Valuation Model
- IV. Sum of Parts Valuation

PREPARED BY

Muhammad Umair Javed Phone: (+92) 42 38302028 Ext: 118 Email: umairjaved@abbasiandcompany.com

RESEARCH DEPARTMENT

6 - Shadman, Lahore Phone: (+92) 42 38302028; Ext: 116, 117 Email: research@abbasiandcompany.com web: www.abbasiandcompany.com

HEAD OFFICE

6 - Shadman, Lahore Phone: (+92) 42 38302028 Email: support@abbasiandcompany.com web: www.abbasiandcompany.com